

## **SOT-23 SURFACE MOUNT LED LAMP**

Part Number: KM-23SGD-F Super Bright Green

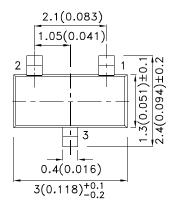
## **Features**

- SOT-23 package surface mount LED lamp.
- Low power consumption.
- Long life solid state reliability.
- Package: 2000pcs / reel.
- Moisture sensitivity level : level 3.
- RoHS compliant.

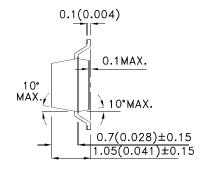
## Description

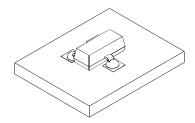
The Super Bright Green source color devices are made with Gallium Phosphide Green Light Emitting Diode.

## **Package Dimensions**



- 1 ANODE
- 2 N.C.
- 3 CATHODE





### Notes:

- All dimensions are in millimeters (inches).
   Tolerance is ±0.25(0.01") unless otherwise noted.
- 3. Lead spacing is measured where the lead emerge from the package.
- 4. The specifications, characteristics and technical data described in the datasheet are subject to change without prior notice.
- 5.The device has a single mounting surface. The device must be mounted according to the specifications.

PAGE: 1 OF 5 SPEC NO: DSAB6062 REV NO: V.14B DATE: AUG/14/2012 **APPROVED: WYNEC CHECKED: Allen Liu** DRAWN: D.M.Su ERP: 1202000061

## **Selection Guide**

Part No.	Dice	Lens Type	lv (mcd) [2] @ 20mA		Viewing Angle [1]
		2.	Min.	Тур.	201/2
KM-23SGD-F	Super Bright Green (GaP)	Green Diffused	3	8	140°

### Notes:

- 1. 01/2 is the angle from optical centerline where the luminous intensity is 1/2 of the optical peak value.
  2. Luminous intensity/ luminous Flux: +/-15%.
  3. Luminous intensity value is traceable to the CIE127-2007 compliant national standards.

## Electrical / Optical Characteristics at TA=25°C

Symbol	Parameter	Device	Тур.	Max.	Units	Test Conditions
λpeak	Peak Wavelength	Super Bright Green	565		nm	IF=20mA
λD [1]	Dominant Wavelength	Super Bright Green	568		nm	IF=20mA
Δλ1/2	Spectral Line Half-width	Super Bright Green	30		nm	IF=20mA
С	Capacitance	Super Bright Green	15		pF	VF=0V;f=1MHz
VF [2]	Forward Voltage	Super Bright Green	2.2	2.5	V	IF=20mA
lr	Reverse Current	Super Bright Green		10	uA	V <sub>R</sub> =5V

- Notes:

  1.Wavelength: +/-1nm.

  2.Forward Voltage: +/-0.1V.

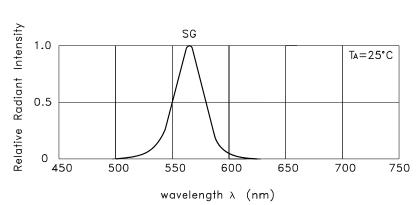
  3.Wavelength value is traceable to the CIE127-2007 compliant national standards.

## Absolute Maximum Ratings at TA=25°C

Absolute maximum rutings at 1A 20 0					
Parameter	Super Bright Green	Units			
Power dissipation	62.5	mW			
DC Forward Current	25	mA			
Peak Forward Current [1]	140	mA			
Reverse Voltage	5	V			
Operating Temperature	-40°C To +85°C				
Storage Temperature	-40°C To +85°C				

1. 1/10 Duty Cycle, 0.1ms Pulse Width.

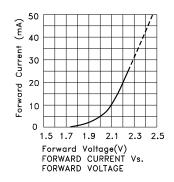
REV NO: V.14B DATE: AUG/14/2012 PAGE: 2 OF 5 SPEC NO: DSAB6062 APPROVED: WYNEC **CHECKED: Allen Liu** DRAWN: D.M.Su ERP: 1202000061

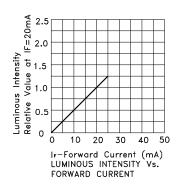


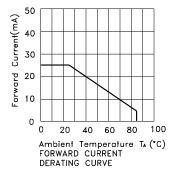
RELATIVE INTENSITY Vs. WAVELENGTH

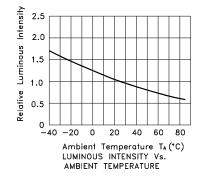
Super Bright Green

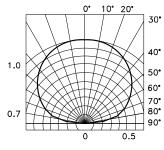
KM-23SGD-F











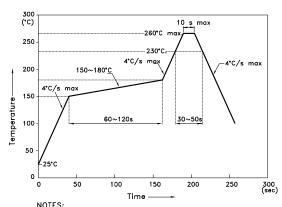
SPATIAL DISTRIBUTION

SPEC NO: DSAB6062 APPROVED: WYNEC REV NO: V.14B CHECKED: Allen Liu DATE: AUG/14/2012 DRAWN: D.M.Su PAGE: 3 OF 5 ERP: 1202000061

## KM-23SGD-F

Reflow soldering is recommended and the soldering profile is shown below. Other soldering methods are not recommended as they might cause damage to the product.

Reflow Soldering Profile For Lead-free SMT Process.



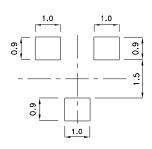
- NOTES:

  1.We recommend the reflow temperature 245°C(+/-5°C). The maximum soldering temperature should be limited to 260°C.

  2.Don't cause stress to the epoxy resin while it is exposed to high temperature.
  - to high temperature.

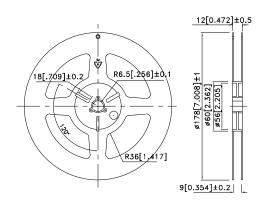
    3.Number of reflow process shall be 2 times or less.

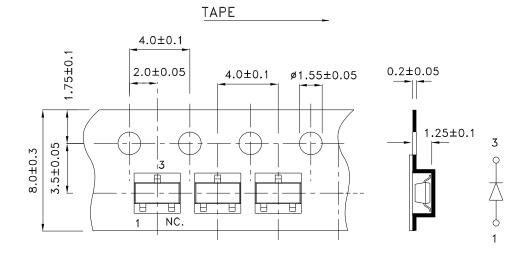
## Recommended Soldering Pattern (Units: mm; Tolerance: ± 0.1)



## Tape Dimensions (Units : mm)

## **Reel Dimension**



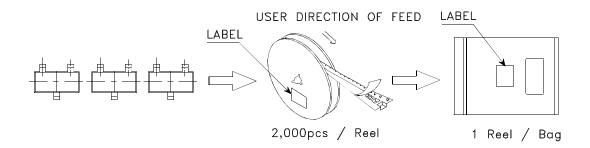


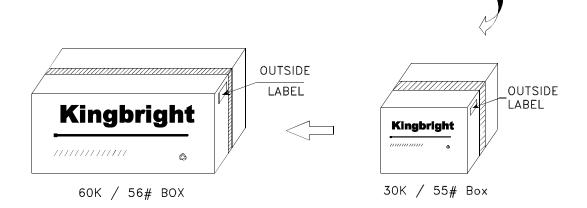
 SPEC NO: DSAB6062
 REV NO: V.14B
 DATE: AUG/14/2012
 PAGE: 4 OF 5

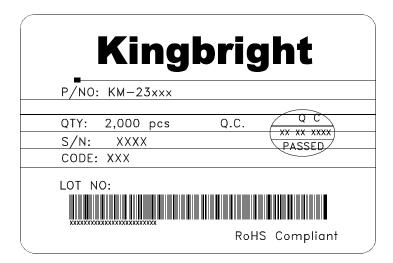
 APPROVED: WYNEC
 CHECKED: Allen Liu
 DRAWN: D.M.Su
 ERP: 1202000061

## **PACKING & LABEL SPECIFICATIONS**

## KM-23SGD-F







Detailed application notes are listed on our website. http://www.kingbright.com/application\_notes

SPEC NO: DSAB6062 APPROVED: WYNEC REV NO: V.14B CHECKED: Allen Liu DATE: AUG/14/2012 DRAWN: D.M.Su PAGE: 5 OF 5 ERP: 1202000061