

#### SURFACE MOUNT DISPLAY

Part Number: KCSA04-123 Green

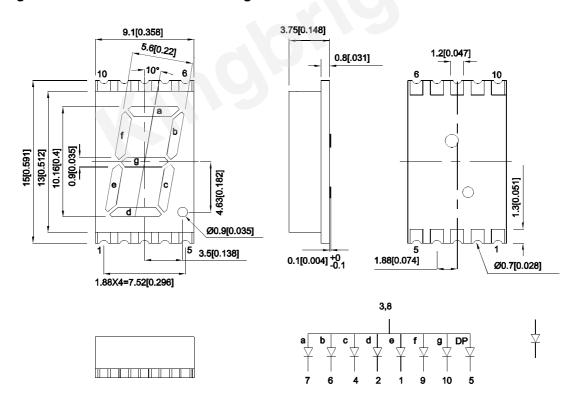
#### **Features**

- 0.4 inch digit height.
- Low current operation.
- Excellent character appearance.
- Mechanically rugged.
- Gray face, white segment.
- Package:400pcs/ reel.
- Moisture sensitivity level : level 2a.
- RoHS compliant.

#### **Description**

The Green source color devices are made with AlGaInP on GaAs substrate Light Emitting Diode.

#### **Package Dimensions& Internal Circuit Diagram**





SPEC NO: DSAG2193

**APPROVED: Wynec** 

- 1. All dimensions are in millimeters (inches), Tolerance is ±0.25(0.01")unless otherwise noted.
- 2. The specifications, characteristics and technical data described in the datasheet are subject to change without prior notice.

  3. The gap between the reflector and PCB shall not exceed 0.25mm.

**REV NO: V.10A** DATE: JUL/02/2016 PAGE: 1 OF 5 **CHECKED:** Joe Lee DRAWN: L.T.Zhang ERP: 1351000422

#### **Selection Guide**

Part No.	Emitting Color (Material)	Lens Type	lv (ucd) [1] @ 10mA		Description	
			Min.	Тур.		
KCSA04-123	Croon (AlColnD)	White Diffused	5600	11000	Common Anode, Rt.	
KC5A04-123	Green (AlGaInP)	writte Diffused	*2200	*4100	Hand Decimal.	

#### Notes:

- Luminous intensity / luminous Flux: +/-15%.
   Luminous intensity value is traceable to CIE127-2007 standards.

#### Electrical / Optical Characteristics at TA=25°C

Symbol	Parameter	Emitting Color	Тур.	Max.	Units	Test Conditions
λpeak	Peak Wavelength	Green	574		nm	IF=10mA
λD [1]	Dominant Wavelength	Green	570		nm	IF=10mA
Δλ1/2	Spectral Line Half-width	Green	20		nm	IF=10mA
С	Capacitance	Green	15		pF	VF=0V;f=1MHz
VF [2]	Forward Voltage	Green	2.0	2.5	V	IF=10mA
lr	Reverse Current	Green		10	uA	VR=5V

- 1. Wavelength: +/-1nm.
- 2. Forward Voltage: +/-0.1V.
- 3. Wavelength value is traceable to the CIE127-2007 compliant national standards.
- 4. Excess driving current and / or operating temperature higher than recommended conditions may result in severe light degradation or premature failure.

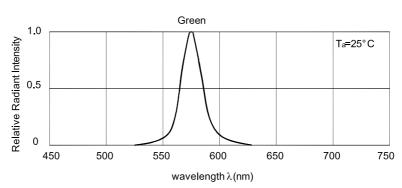
#### Absolute Maximum Ratings at TA=25°C

Parameter	Values	Units	
Power dissipation	75	mW	
DC Forward Current	30	mA	
Peak Forward Current [1]	150	mA	
Reverse Voltage	5	V	
Operating / Storage Temperature	-40°C To +85°C		

#### Notes:

- 1. 1/10 Duty Cycle, 0.1ms Pulse Width.
- 2. 2mm below package base.
- 3. Relative humidity levels maintained between 40% and 60% in production area are recommended to avoid the build-up of static electricity - Ref JEDEC/JESD625-A and JEDEC/J-STD-033.

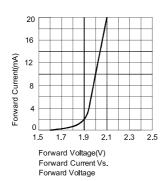
SPEC NO: DSAG2193 DATE: JUL/02/2016 **REV NO: V.10A** PAGE: 2 OF 5 ERP: 1351000422 **APPROVED: Wynec CHECKED:** Joe Lee DRAWN: L.T.Zhang

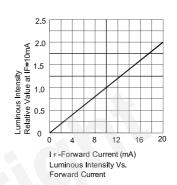


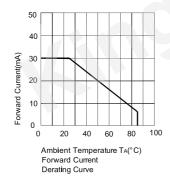
Relative Intensity Vs. Wavelength

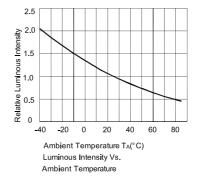
#### Green

#### KCSA04-123



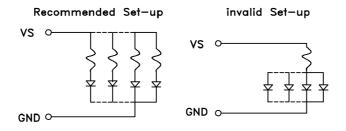






#### CIRCUIT DESIGN NOTES

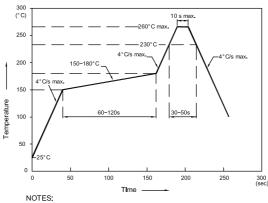
- 1.Protective current—limiting resistors may be necessary to operate the Displays.
- 2.LEDs mounted in parallel should each be placed in series with its own current—limiting resistor.



SPEC NO: DSAG2193 APPROVED: Wynec REV NO: V.10A CHECKED: Joe Lee DATE: JUL/02/2016 DRAWN: L.T.Zhang PAGE: 3 OF 5 ERP: 1351000422





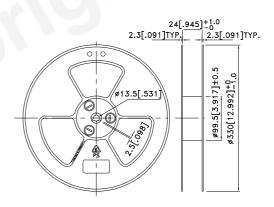


- 1.We recommend the reflow temperature 245°C(+/-5°C).The maximum soldering temperature should be limited to 260°C.
- 2.Don't cause stress to the epoxy resin while it is exposed to high temperature.
- 3. Number of reflow process shall be 2 times or less.

#### **Recommended Soldering Pattern** (Units: mm; Tolerance: ± 0.15)

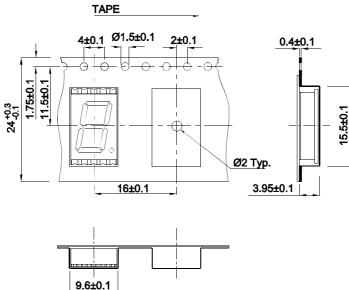
# 1.88X4=7.52 1.88

#### **Reel Dimension**



### **Tape Specifications**

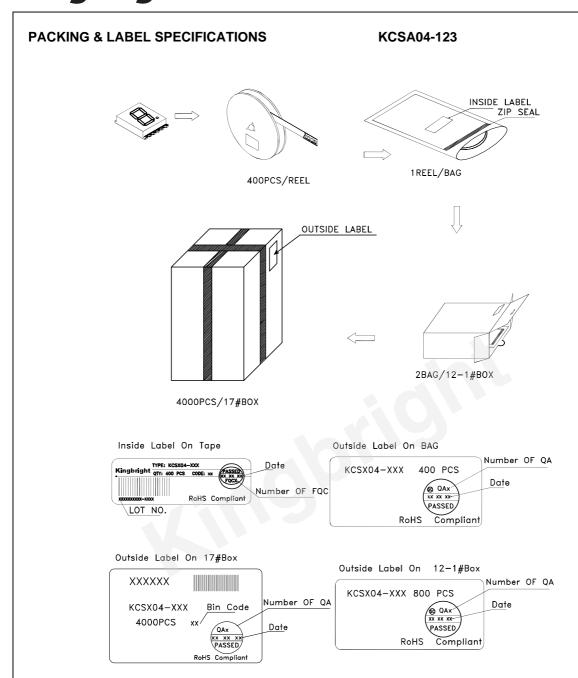
(Units: mm)



SPEC NO: DSAG2193 **APPROVED: Wynec** 

**REV NO: V.10A CHECKED:** Joe Lee

DATE: JUL/02/2016 DRAWN: L.T.Zhang PAGE: 4 OF 5 ERP: 1351000422



#### Terms and conditions for the usage of this document

- 1. The information included in this document reflects representative usage scenarios and is intended for technical reference only.
- 2. The part number, type, and specifications mentioned in this document are subject to future change and improvement without notice. Before production usage customer should refer to the latest datasheet for the updated specifications.
- 3. When using the products referenced in this document, please make sure the product is being operated within the environmental and electrical limits specified in the datasheet. If customer usage exceeds the specified limits, Kingbright will not be responsible for any subsequent issues.
- 4. The information in this document applies to typical usage in consumer electronics applications. If customer's application has special reliability requirements or have life-threatening liabilities, such as automotive or medical usage, please consult with Kingbright representative for further assistance.
- 5. The contents and information of this document may not be reproduced or re-transmitted without permission by Kingbright.
- 6. All design applications should refer to Kingbright application notes available at <a href="http://www.kingbright.com/application">http://www.kingbright.com/application</a> notes

 SPEC NO: DSAG2193
 REV NO: V.10A
 DATE: JUL/02/2016
 PAGE: 5 OF 5

 APPROVED: Wynec
 CHECKED: Joe Lee
 DRAWN: L.T.Zhang
 ERP: 1351000422