

18mm (0.7 INCH) SINGLE COLOR DOT MATRIX DISPLAY

P/N: TA07-11EWA

HIGH EFFICIENCY RED

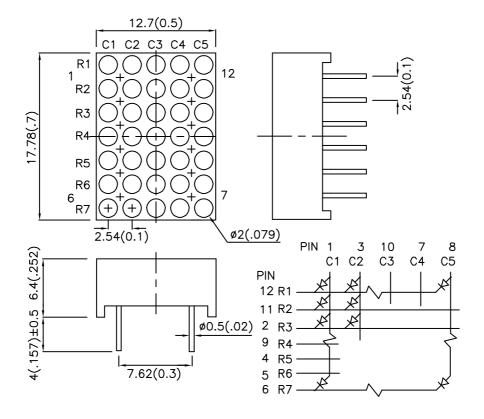
Features

- •0.7 INCH MATRIX HEIGHT.
- •DOT SIZE 2mm.
- •LOW CURRENT OPERATION.
- •COMPATIBLE WITH ASCII AND EBCDIC CODES.
- •STACKABLE VERTICALLY AND HORIZONTALLY.
- •EASY MOUNTING ON P.C. BOARDS OR SOCKETS.
- •MECHANICALLY RUGGED.
- •STANDARD: GRAY FACE, WHITE DOT.
- •Rohs Compliant.

Description

The High Efficiency Red source color devices are made with Gallium Arsenide Phosphide on Gallium Phosphide Orange Light Emitting Diode.

Package Dimensions & Internal Circuit Diagram



Notes

- 1. All dimensions are in millimeters (inches), Tolerance is $\pm 0.25 (0.01")$ unless otherwise noted.
- 2. Specifications are subject to change without notice.

 SPEC NO: DSAB6914
 REV NO: V.6
 DATE: DEC/03/2005
 PAGE: 1 OF 4

 APPROVED: J. Lu
 CHECKED: Joe Lee
 DRAWN: W.J.ZHU
 ERP:1332000018

Kingbright

Selection Guide

| Part No. | Dice | Dice Lens Type | | cd))mA | Description |
|------------|--------------------------------|----------------|------|------------|--------------|
| | | | Min. | Тур. | - |
| TA07-11EWA | HIGH EFFICIENCY RED(GaAsP/GaP) | WHITE DIFFUSED | 1900 | 8000 | Column Anode |

Electrical / Optical Characteristics at T_A=25°C

| Symbol | Parameter | Device | Тур. | Max. | Units | Test Conditions |
|--------|--------------------------|---------------------|------|------|-------|-----------------|
| λpeak | Peak Wavelength | High Efficiency Red | 627 | | nm | IF=20mA |
| λD | Dominant Wavelength | High Efficiency Red | 625 | | nm | IF=20mA |
| Δλ1/2 | Spectral Line Half-width | High Efficiency Red | 45 | | nm | IF=20mA |
| С | Capacitance | High Efficiency Red | 15 | | pF | VF=0V;f=1MHz |
| VF | Forward Voltage | High Efficiency Red | 2.0 | 2.5 | V | IF=20mA |
| IR | Reverse Current | High Efficiency Red | | 10 | uA | VR = 5V |

Absolute Maximum Ratings at Ta=25°C

| Parameter | High Efficiency Red | Units |
|-------------------------------|---------------------|-------|
| Power dissipation | 105 | mW |
| DC Forward Current | 30 | mA |
| Peak Forward Current [1] | 160 | mA |
| Reverse Voltage | 5 | V |
| Operating/Storage Temperature | -40°C To +85°C | |
| Lead Solder Temperature [2] | 260°C For 5 Seconds | |

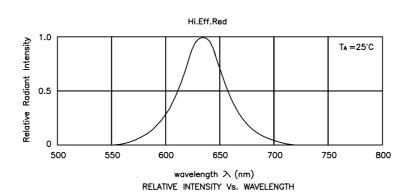
Notes

1. 1/10 Duty Cycle, 0.1ms Pulse Width.

2. 2mm below package base.

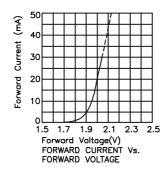
SPEC NO: DSAB6914 REV NO: V.6 DATE: DEC/03/2005 PAGE: 2 OF 4
APPROVED: J. Lu CHECKED: Joe Lee DRAWN: W.J.ZHU ERP:1332000018

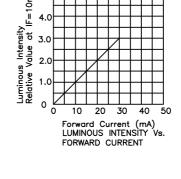
Kingbright

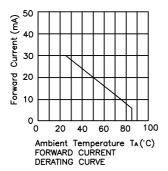


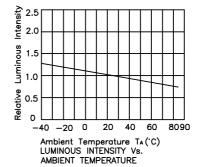
High Efficiency Red

TA07-11EWA





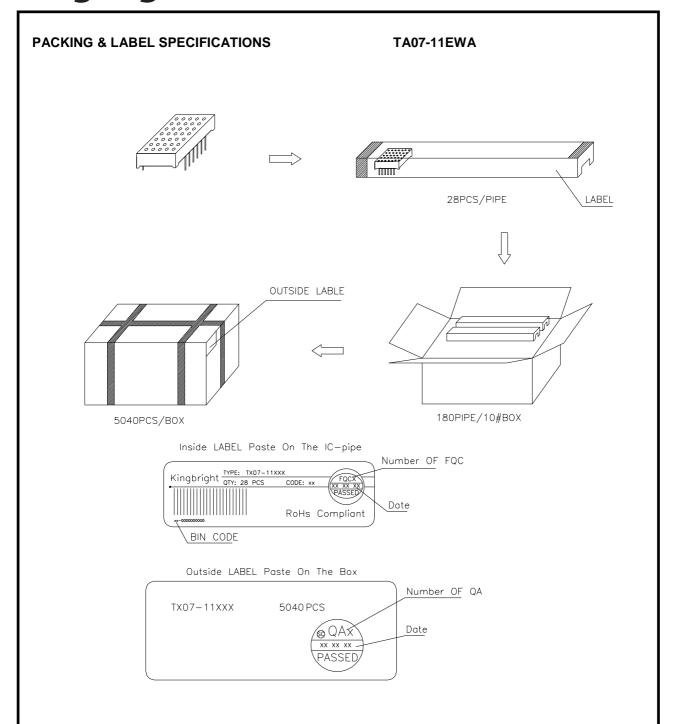




 SPEC NO: DSAB6914
 REV NO: V.6
 DATE: DEC/03/2005
 PAGE: 3 OF 4

 APPROVED: J. Lu
 CHECKED: Joe Lee
 DRAWN: W.J.ZHU
 ERP:1332000018

Kingbright



Remarks

If special sorting is required (e.g. binning based on forward voltage, luminous intensity / luminous flux, or wavelength), the typical accuracy of the sorting process is as follows:

- 1. Wavelength: +/-1nm
- 2. Luminous Intensity / Luminous Flux: +/-15%
- 3. Forward Voltage: +/-0.1V

Note: Accuracy may depend on the sorting parameters.

 SPEC NO: DSAB6914
 REV NO: V.6
 DATE: DEC/03/2005
 PAGE: 4 OF 4

 APPROVED: J. Lu
 CHECKED: Joe Lee
 DRAWN: W.J.ZHU
 ERP:1332000018