

T-1 3/4 (5mm) SOLID STATE LAMP

PRELIMINARY SPEC



ATTENTION
OBSERVE PRECAUTIONS
FOR HANDLING
ELECTROSTATIC
DISCHARGE
SENSITIVE
DEVICES

Part Number: L-7113UVC

ULTRAVIOLET

Features

- ●LOW POWER CONSUMPTION.
- •GENERAL PURPOSE LEADS.
- •RELIABLE AND RUGGED.
- •LONG LIFE SOLID STATE RELIABILITY.
- •AVAILABLE ON TAPE AND REEL.
- ●RoHS COMPLIANT.

Description

The source color devices are made with InGaN on SiC Light Emitting Diode.

This device radiates intense ultraviolet (UV) light when operated .Most of the UV light emitted is not visible.

Exposure to UV radiation can be harmful to your health.

Protect your eyes and skin during operation.

Do not look directly at the device during operation. Exposure to UV light ,even for a brief period, can damage your eyes.

Do not operate the device unless you have had proper safety training and take appropriate precautions.

Do not permit children or untrained personnel to operate the device

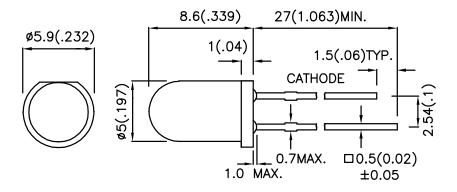
Static electricity and surge damage the LEDS.

It is recommended to use a wrist band or anti-electrostatic glove when handling the LEDs.

All devices, equipment and machinery must be electrically grounded.

PAGE: 1 OF 3

Package Dimensions



Notes

- 1. All dimensions are in millimeters (inches).
- 2. Tolerance is $\pm 0.25(0.01")$ unless otherwise noted.
- 3. Lead spacing is measured where the lead emerge from the package.
- 4. Specifications are subject to change without notice.

SPEC NO: DSAA7106 REV NO: V.17 DATE: SEP/04/2006
APPROVED: J. Lu CHECKED: Allen Liu DRAWN: Z.Z.YANG

Kingbright

Selection Guide

Part No.	Dice	Lens Type	Фе (m @ 20		Viewing Angle [1]
			Min.	Тур.	201/2
L-7113UVC	ULTRAVIOLET (InGaN)	WATER CLEAR	7	30	20°

Notes:

- 1. 01/2 is the angle from optical centerline where the luminous intensity is 1/2 the optical centerline value.
 2. Luminous Intensity/ Luminous Flux: +/-15%

Electrical / Optical Characteristics at TA=25°C

Symbol	Parameter	Device	Тур.	Max.	Units	Test Conditions
λpeak	Peak Wavelength	Ultraviolet	400		nm	IF=20mA
λD[1]	Dominant Wavelength	Ultraviolet	395		nm	IF=20mA
Δλ1/2	Spectral Line Half-width	Ultraviolet	26		nm	IF=20mA
С	Capacitance	Ultraviolet	30		pF	VF=0V;f=1MHz
VF[2]	Forward Voltage	Ultraviolet	3.8	4.2	V	IF=20mA
lr	Reverse Current	Ultraviolet		10	uA	VR = 5V

Notes:

1. Wavelength: +/-1nm 2.Forward Voltage: +/-0.1V

Absolute Maximum Ratings at TA=25°C

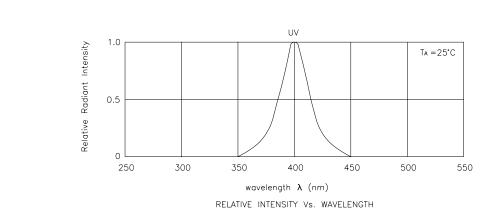
Parameter	Ultraviolet	Units			
Power dissipation	100	mW			
DC Forward Current	30	mA			
Peak Forward Current [1]	100	mA			
Reverse Voltage	5	V			
Operating/Storage Temperature	-40°C To +85°C				
Lead Solder Temperature [2]	rature [2] 260°C For 3 Seconds				
Lead Solder Temperature [3]	ead Solder Temperature [3] 260°C For 5 Seconds				

Notes:

- 1. 1/10 Duty Cycle, 0.1ms Pulse Width.
 2. 2mm below package base.
- 3. 5mm below package base.

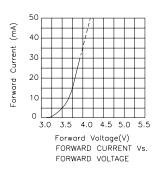
SPEC NO: DSAA7106 REV NO: V.17 DATE: SEP/04/2006 PAGE: 2 OF 3 APPROVED: J. Lu **CHECKED: Allen Liu** DRAWN: Z.Z.YANG

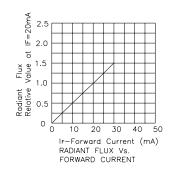
Kingbright

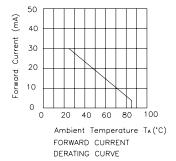


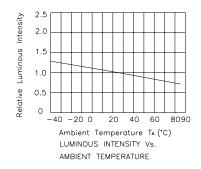
Ultraviolet

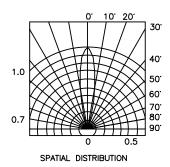
L-7113UVC











SPEC NO: DSAA7106 REV NO: V.17 DATE: SEP/04/2006 PAGE: 3 OF 3

APPROVED: J. Lu

CHECKED: Allen Liu

DRAWN: Z.Z.YANG