

3.5x2.8mm SURFACE MOUNT LED LAMP



ATTENTION OBSERVE PRECAUTIONS FOR HANDLING ELECTROSTATIC DISCHARGE SENSITIVE **DEVICES**

Part Number: KA-3528SURCKT Hyper Red

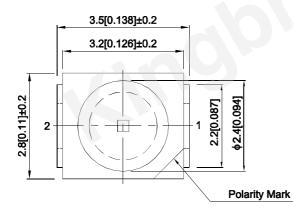
Features

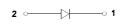
- Single color.
- Suitable for all SMD assembly and solder process.
- Available on tape and reel.
- Ideal for backlighting.
- Package : 2000pcs / reel.
- Moisture sensitivity level : level 3.
- · RoHS compliant.

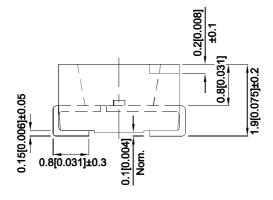
Descriptions

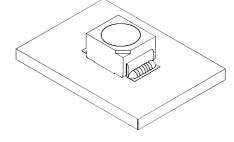
- The Hyper Red source color devices are made with Al GaInP on GaAs substrate Light Emitting Diode.
- Electrostatic discharge and power surge could damage the LEDs.
- It is recommended to use a wrist band or antielectrostatic glove when handling the LEDs.
- All devices, equipment and machinery must be electri cally grounded.

Package Dimensions









- 1. All dimensions are in millimeters (inches).
- 2. Tolerance is ±0.25(0.01") unless otherwise noted.
- The specifications, characteristics and technical data described in the datasheet are subject to change without prior notice.
 The device has a single mounting surface. The device must be mounted according to the specifications.

PAGE: 1 OF 5 SPEC NO: DSAI6720 **REV NO: V.10A DATE: JAN/09/2017 APPROVED: Wynec CHECKED: Allen Liu** DRAWN: L.T.Zhang ERP: 1201004210

Selection Guide

Part No.	Emitting Color (Material)	Lens Type	lv (mcd) [2] @ 20mA		Viewing Angle [1]
		, , , , , , , , , , , , , , , , , , ,	Min.	Тур.	201/2
VA 2520CUDCKT	Hyper Red (AlGaInP)	Mater Clear	150	350	120°
KA-3528SURCKT		Water Clear	*55	*100	

Notes:

- $1. \theta 1/2$ is the angle from optical centerline where the luminous intensity is 1/2 of the optical peak value.
- Luminous intensity / luminous Flux: +/-15%.
 Luminous intensity value is traceable to CIE127-2007 standards.

Electrical / Optical Characteristics at TA=25°C

Symbol	Parameter	Emitting Color	Тур.	Max.	Units	Test Conditions
λpeak	Peak Wavelength	Hyper Red	645		nm	IF=20mA
λD [1]	Dominant Wavelength	Hyper Red	630		nm	IF=20mA
Δλ1/2	Spectral Line Half-width	Hyper Red	28		nm	IF=20mA
С	Capacitance	Hyper Red	35		pF	VF=0V;f=1MHz
VF [2]	Forward Voltage	Hyper Red	1.95	2.5	V	IF=20mA
lr	Reverse Current	Hyper Red		10	uA	VR=5V

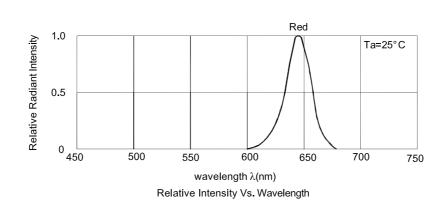
- Notes:
 1. Wavelength: +/-1nm.
 2. Forward Voltage: +/-0.1V.
 3. Wavelength value is traceable to CIE127-2007 standards.
- Excess driving current and / or operating temperature higher than recommended conditions may result in severe light degradation or premature failure.

Absolute Maximum Ratings at TA=25°C

Parameter	Values	Units	
Power dissipation	75		
DC Forward Current	30	mA	
Peak Forward Current [1]	185	mA	
Reverse Voltage	5	V	
Operating Temperature	-40°C To +85°C		
Storage Temperature	-40°C To +85°C		

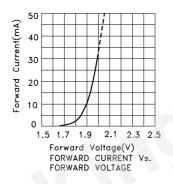
- 1. 1/10 Duty Cycle, 0.1ms Pulse Width.
- Relative humidity levels maintained between 40% and 60% in production area are recommended to avoid the build-up of static electricity Ref JEDEC/JESD625-A and JEDEC/J-STD-033.

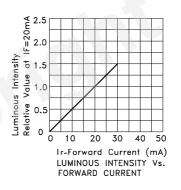
SPEC NO: DSAI6720 DATE: JAN/09/2017 **REV NO: V.10A** PAGE: 2 OF 5 **APPROVED: Wynec CHECKED: Allen Liu** DRAWN: L.T.Zhang ERP: 1201004210

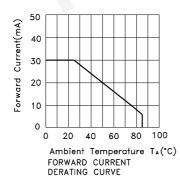


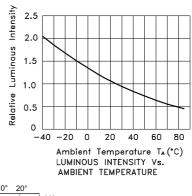
Hyper Red

KA-3528SURCKT



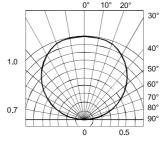






PAGE: 3 OF 5

ERP: 1201004210



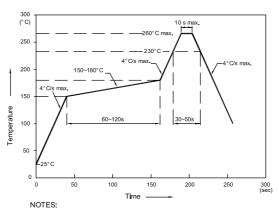
SPATIAL DISTRIBUTION

SPEC NO: DSAI6720 REV NO: V.10A DATE: JAN/09/2017
APPROVED: Wynec CHECKED: Allen Liu DRAWN: L.T.Zhang

KA-3528SURCKT

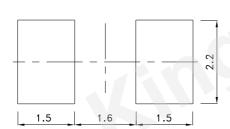
Reflow soldering is recommended and the soldering profile is shown below. Other soldering methods are not recommended as they might cause damage to the product.

Reflow Soldering Profile For Lead-free SMT Process.



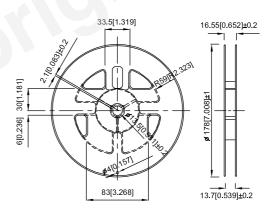
- We recommend the reflow temperature 245°C(+/-5°C). The maximum soldering temperature should be limited to 260°C.
- 2.Don't cause stress to the epoxy resin while it is exposed
- to high temperature.
 3.Number of reflow process shall be 2 times or less.

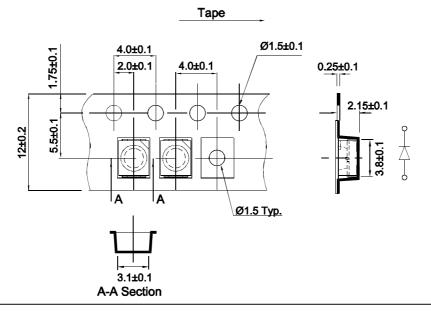
Recommended Soldering Pattern (Units: mm; Tolerance: ± 0.1)



Tape Dimensions (Units : mm)

Reel Dimension





SPEC NO: DSAI6720 REV NO: V.10A DATE: JAN/09/2017
APPROVED: Wynec CHECKED: Allen Liu DRAWN: L.T.Zhang

PAGE: 4 OF 5 ERP: 1201004210

PACKING & LABEL SPECIFICATIONS KA-3528SURCKT User Direction of Feed Label 2,000pcs / Reel 1 Reel / Bag Outside Outside **Kingbright** 40K / 56# Box 20K / 55# Box **Kingbright** XXXXXXXXXXX-XXXX P/NO: XXXXXXXX QTY: XXXXpcs S/N: XXXX CODE: XXX COUNTRY: CN QC DATE: XXX XX XXXX PASSED LOT NO:

Terms and conditions for the usage of this document

- 1. The information included in this document reflects representative usage scenarios and is intended for technical reference only.
- 2. The part number, type, and specifications mentioned in this document are subject to future change and improvement without notice. Before production usage customer should refer to the latest datasheet for the updated specifications.
- 3. When using the products referenced in this document, please make sure the product is being operated within the environmental and electrical limits specified in the datasheet. If customer usage exceeds the specified limits, Kingbright will not be responsible for any subsequent issues.
- 4. The information in this document applies to typical usage in consumer electronics applications. If customer's application has special reliability requirements or have life-threatening liabilities, such as automotive or medical usage, please consult with Kingbright representative for further assistance.
- 5. The contents and information of this document may not be reproduced or re-transmitted without permission by Kingbright.
- 6. All design applications should refer to Kingbright application notes available at http://www.kingbright.com/application notes

SPEC NO: DSAI6720 REV NO: V.10A DATE: JAN/09/2017 PAGE: 5 OF 5
APPROVED: Wynec CHECKED: Allen Liu DRAWN: L.T.Zhang ERP: 1201004210